



By Barker Products 1310 Miller Road, Greenville, SC 29607 Phone:800-349-3149—Fax:864-297-1292







- Meets ANSI Z245 Type B Specifications
- Powered By a 2 1/2" Bore Hydraulic Cylinder With Cushions On Both Ends
- EZ Bolt On Kit Standard
- Hardened Steel Bearings For Long Life Cycle
- No Grease Points
- Can Not Be Hit By The Packer Blade
- Kickout Feature Protects Lifter From Ground Damage
- Modular Bolted Construction For Ease Of Part Replacement
- Non Adjustable Lower Hook Linkage

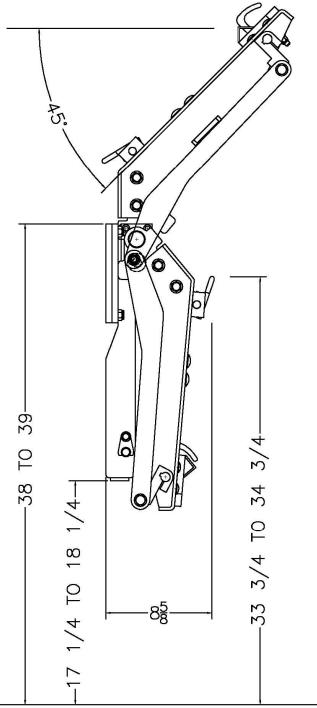


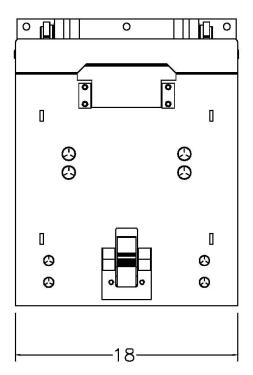
### **BP LIFTS**

BY BARKER PRODUCTS 1310 Miller Road, Greenville, SC 29607 Phone:800-349-3149—Fax:864-297-1292



# **BPC-614SN38 ENVELOPE DIMENSIONS**





GROUND LEVEL

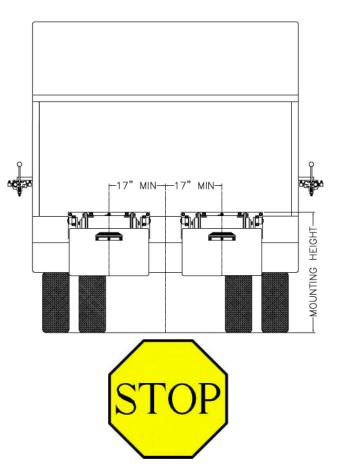


#### BP LIFTS By BARKER PRODUCTS 1310 Miller Road, Greenville, SC 29607 Phone:800-349-3149—Fax:707-371-4886 WWW.BPLIFTS.NET




# **BPC-614SN Lift Unit Installation**

- 1. Truck must be empty, clean and parked on a level surface before installation is started.
- 2. Remove all bumpers and running boards that will interfere with the location of the lift units. Relocate lower mounted tail lights as needed.
- 3. Measure and mark the centerline of the truck hopper. The centerline of the unit or units should be a minimum of 17" from the hopper centerline.
- 4. Hand valves should be mounted on the side of the hopper at the most convenient height for the operator and clear of the packer controls.
- 5. The top of the unit mounting plate should be tack welded in place at the height recommended on the envelope dimension sheet of the unit. CAUTION: SEE NOTE BELOW PICTURE
- 6. All dimensions should be approved by the customer before final welding.
- 7. If the mounting plate extends more than 2" above the hopper, a brace should be added.
- 8. Pressure must be set at 1200PSI minimum to 1400 maximum PSI.
- 9. Speed must be set to minimum 8 seconds total cycle time.



Mounting heights and locations are recommendations only. It is the responsibility of the installer to insure that the customer is satisfied with the height. Barker Products recommends that after the units are tacked in place, try the units with the can or cans the customer uses. The customer should approve your mount before final welding.







Lift Unit Specialist

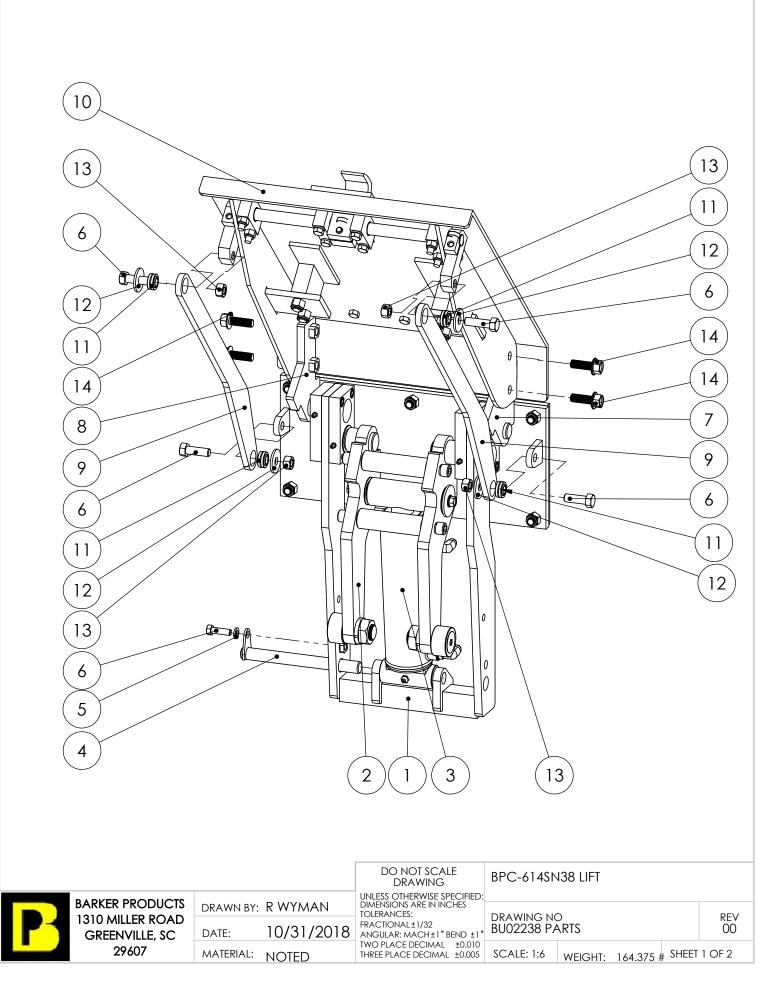
### BU022XX-BPC-614SN LIFT UNIT WARRANTY

Barker Products warranties each new dump unit to be free of defects in material and workmanship under normal use and service for a period of 1 year or 2000 hours of operation, whichever comes first, from the date of delivery. Pressure must be set to 1200 to maximum 1400 PSI. Speed must be set to 8 seconds minimum complete cycle time.

This warranty excludes any obligations by BARKER PRODUCTS for the cost of down time. BARKER PRODUCTS will not warranty any dump unit which has been subject to misuse, neglect, alteration, or damaged by an accident.

On any work not performed by BARKER PRODUCTS or it's representitive, the customer will be responsible for freight charges on all parts shipped under warranty. Parts will be invoiced at time of shipment. Defective parts must be returned to BARKER PRODUCTS within 30 days. If the part is determined to be defective the customer will be credited for the original invoice.

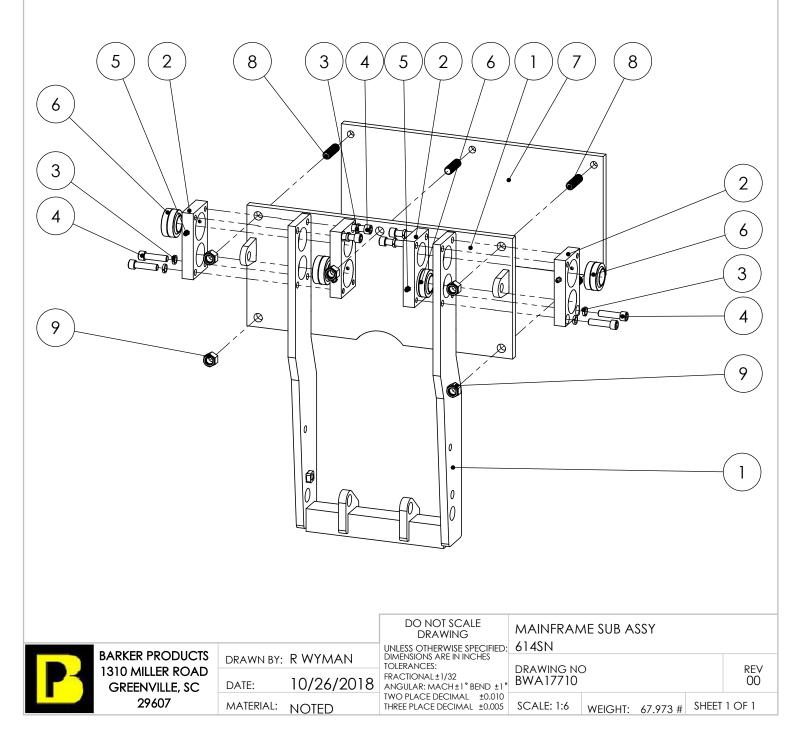
Customer warranty labor charges must be approved by BARKER PRODUCTS in advance. If not contacted for approval, BARKER PRODUCTS will not be liable for the warranty labor charge.



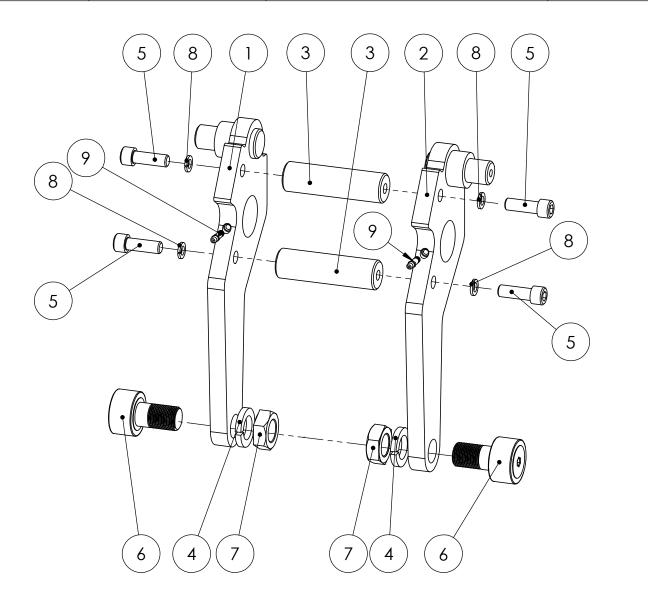
	1	1	1
ITEM NO.	PART NUMBER	DESCRIPTION	QTY.
1	BWA17710	MAINFRAME SUB ASSY 614SN	1
2	BWA17760	LIFT ARM SUB ASSY 614SN	1
3	BWA17460	CYLINDER SUB ASSY	1
4	BW17780	CYLINDER MOUNT PIN	1
5	XEB061000	3/8" LOCK WASHER	1
6	XAA081312	1/2-13 X 1 1/2 HHCS	5
7	BW17740	RIGHT LP MOUNT 614S	1
8	BW17730	LEFT LP MOUNT 614S	1
9	BW17820	HOOK LINK 614SN 38	2
10	BWA17840	LIFT PLATE SUB ASSY 614S	1
11	BW99108	1/2" SPHERICAL BEARING	4
12	XEA082412SS	FLAT WASHER 1/2 X 1 1/2 X 1/8	4
13	XDA081300	1/2-13 HEX NUT	4
14	XAE081312	1/2-13 X 1 1/2 FLANGED HHCS	4

				DO NOT SCALE DRAWING	BPC-614SN	138 LIFT			
P	BARKER PRODUCTS	DRAWN BY:	R WYMAN	UNLESS OTHERWISE SPECIFIED: DIMENSIONS ARE IN INCHES TOLERANCES:		<u></u>			
	1310 MILLER ROAD GREENVILLE, SC 29607	DATE:	10/31/2018	FRACTIONAL±1/32 ANGULAR: MACH±1° BEND ±1°					REV 00
		MATERIAL:	NOTED	TWO PLACE DECIMAL ±0.010 THREE PLACE DECIMAL ±0.005	SCALE: 1:6	WEIGHT:	164.375 #	E SHEET	2 OF 2

ITEM NO.	PART NUMBER	DESCRIPTION	QTY.
1	BW17710	MAINFRAME 614S	1
2	BW17720	BEARING MOUNT 614	4
3	XEC0606080	3/8 HIGH COLLAR LOCK WASHER	8
4	XAB061612	3/8-16 X 1 1/2 SHCS	8
5	BW01110	GREASE FITTING - 1/4-28 SHORT	4
6	BW99116	SPHERICAL BEARING 1"	4
7	BW17525	MOUNT PLATE - N	1
8	BW07140	PLATE STUD	5
9	XDC082000	1/2-20 NYLOK NUT	5

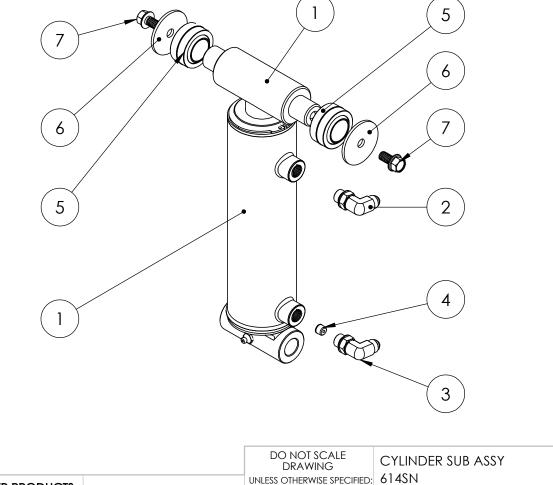


ITEM NO.	PART NUMBER	DESCRIPTION	QTY.
1	BW17760	LEFT LIFT ARM	1
2	BW17770	RIGHT LIFT ARM	1
3	BW17750	LIFT ARM SPACER	2
4	XEB161000	1" LOCKWASHER	2
5	XAB081312	1/2-13 X 1 1/2 SHCS	4
6	BW99030	1 7/8 CAM FOLLOWER	2
7	XDB161400	1"-14 HEX JAM NUT	2
8	XEB081000	1/2" LOCKWASHER	4
9	BW01115	GREASE FITTING - 1/4-28 LONG	2

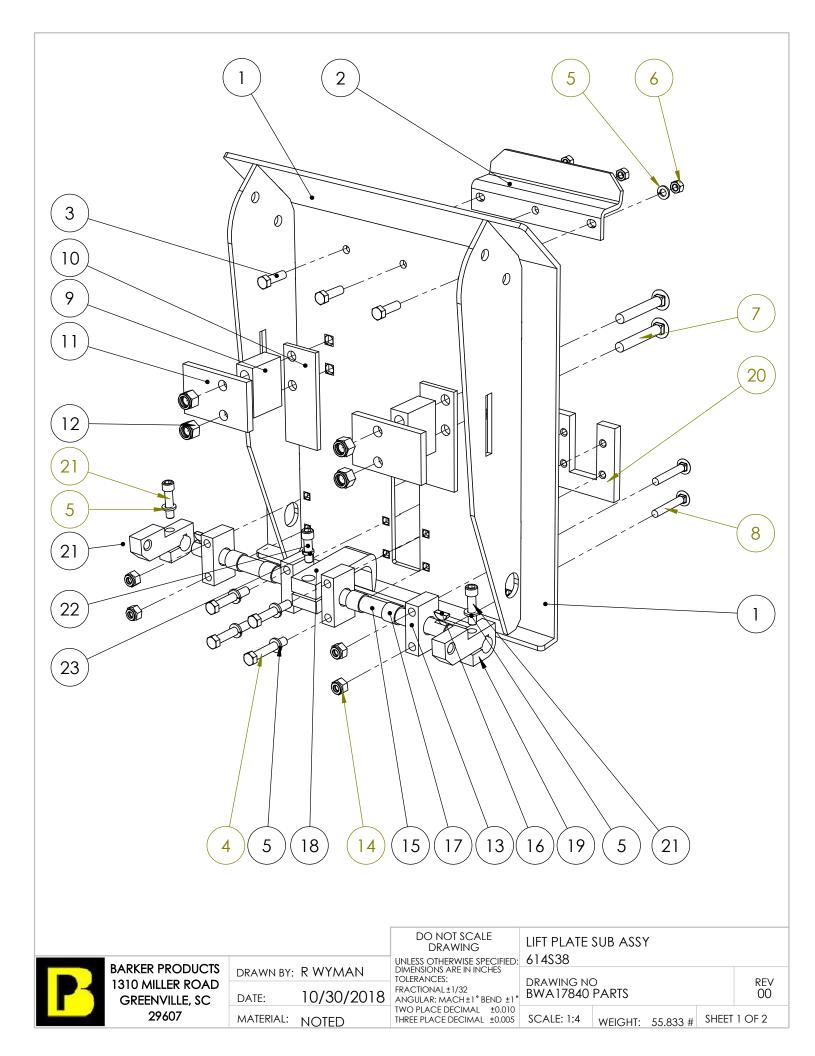


				DO NOT SCALE DRAWING	LIFT ARM S	UB ASSY			
	BARKER PRODUCTS	DRAWN BY:	R WYMAN	UNLESS OTHERWISE SPECIFIED: DIMENSIONS ARE IN INCHES TOLERANCES:					
	1310 MILLER ROAD GREENVILLE, SC 29607	DATE:	3/18/2019	FRACTIONAL±1/32 ANGULAR: MACH±1° BEND ±1°	DRAWING NO	A 17760 PARTS			REV 00
		MATERIAL:	NOTED	TWO PLACE DECIMAL ±0.010 THREE PLACE DECIMAL ±0.005	SCALE: 1:4	WEIGHT:	20.364 #	SHEET	1 OF 1

ITEM NO.	PART NUMBER	DESCRIPTION	QTY.
1	BW17460	HYDRAULIC CYLINDER 2 1/2 X 6	1
2	BR05210	6801-06-06 ADAPTER	1
3	BV00062	ORIFICE ADAPTER	1
4	B∨00025	116 X 1/8 NPT ORIFICE PLUG	1
5	BW99116	SPHERICAL BEARING 1"	2
6	XEA063212SS	FLAT WASHER 3/8 X 2 X 1/8	2
7	XAE061606	3/8-16 X 3/4 FLANGED HHCS	2



				DRAWING UNLESS OTHERWISE SPECIFIED:	or 614SN				
P	BARKER PRODUCTS 1310 MILLER ROAD GREENVILLE, SC 29607	DRAWN BY: R WYMAN		DIMENSIONS ARE IN INCHES TOLERANCES:	DRAWING NO			REV	
		DATE:	3/19/2019	FRACTIONAL±1/32 ANGULAR: MACH±1° BEND ±1°	BWA17460	)			00
		MATERIAL:	NOTED	TWO PLACE DECIMAL ±0.010 THREE PLACE DECIMAL ±0.005	SCALE: 1:4	WEIGHT:	13.907 #	SHEET	1 OF 1



ITEM NO.	PART NUMBER	DESCRIPTION	QTY.
1	BW17840	LIFT PLATE 614S38	1
2	BW00800	SADDLE	1
3	XAA061610	3/8-16 X 1 1/4 HHCS	3
4	XAA061618	3/8-16 X 2 1/4 HHCS	4
5	XEB061000	3/8" LOCK WASHER	9
6	XDA061600	3/8-16 HEX NUT	3
7	XAH081328	1/2-13 X 3 1/2 CARRIAGE BOLT	4
8	XAH061620	3/8-16 X 2 1/2 CARRIAGE BOLT	4
9	BW17790	TRACK BAR 614	2
10	BW17800	TRFACK PLATE 614	2
11	BW17810	TRACK CAP 614	2
12	XDC081300	1/2-13 NYLOK NUT	4
13	BW17130	HOOK BEARING MOUNT	4
14	XDC061600	3/8-16 NYLOK NUT	4
15	BW03460	HOOK SHAFT	1
16	BW07560	WOODRUFF KEY #806	3
17	BW03195	12-DU-12 BEARING	4
18	BW07490	НООК	1
19	BW06780	HOOK DRIVE	2
20	BZ03451	SUPPORT PLATE	1
21	XAB061612	3/8-16 X 1 1/2 SHCS	2
22	XAB061610	3/8-16 X 1 1/4 SHCS	1
23	XEC0606080	3/8 HIGH COLLAR LOCK WASHER	1

				DO NOT SCALE DRAWING	LIFT PLATE	SUB ASSY	/		
P	BARKER PRODUCTS 1310 MILLER ROAD	DRAWN BY:	R WYMAN	UNLESS OTHERWISE SPECIFIED: DIMENSIONS ARE IN INCHES TOLERANCES:	DRAWING NO BWA 17840 PARTS				REV
	GREENVILLE, SC 29607	DATE:	10/30/2018	FRACTIONAL±1/32 ANGULAR: MACH±1° BEND ±1° TWO PLACE DECIMAL ±0.010					00
		MATERIAL:	NOTED	THREE PLACE DECIMAL ±0.005	SCALE: 1:4	WEIGHT:	55.833 #	SHEET	2 OF 2